

Company networks, Service industries, Critical Apps.



E3 Pro UPS are dedicated to the electrical protection of networks and critical loads. They are available in 2 versions: E3 Pro RM (1U rack-mountable UPS) and E3 Pro RT (Rack/Tower convertible 2U and 3U UPS).

From 1000 to 10kVA

High-performance protection

Equipped with On-Line Double Conversion technology operated by a micro-processor, the E3 Pro range delivers a totally protected and perfect sine wave current to all of your networks and loads.

In the event of a power cut, the E3 Pro range offers up to 30 minutes of backup time, therefore ensuring an uninterrupted service and critical data backup.

An external battery connector allows you to connect additional battery packs, which extends the backup time depending on your needs and situation (along with a display of the battery status on the screen of the UPS).







Online Double Conversion technology





control screen





Backup time up to 30 min.**

* RT models

Extended backup time

Thanks to its powerful integrated battery charger (from 1A to 6A depending on the model), it is possible to add the necessary number of battery packs to ensure an extended backup time.

An ideal format

The E3 Pro range is available in two versions, both designed for easy installation:



- The E3 Pro RM 1000 VA is a 1U rack-mountable UPS that can be easily mounted into a 19" rack-mount server
- The E3 Pro RT from 1000 to 10k VA is a versatile UPS range designed to easily fit into various environments: horizontally, in a patch bay with attachment brackets (included), or vertically as a "tower" with its base (included).



Energy-saving and environmentally-friendly features



- A built-in charger reduces battery charging time and enables it to be charged to 90% capacity in just 4 hours, meaning that a maximum recharge can be guaranteed between successive power cuts.
- The cold start function enables an emergency startup of any connected hardware.
- When the mains power is restored, the E3 Pro restarts automatically.
- The batteries recharge as soon as there is a power supply.

ADAPTED SOLUTIONS FOR ALL SITUATIONS

E3 Pro RT: the Rack/Tower solution

Power factor of 0.9

- Optimal output power factor: 0.9
- High performance
- Efficiency for critical applications

Flexible design

Easy-to-use 2 in 1 design :



Rack position

E3 Pro RT from 1 to 3k VA



Tour position



E3 Pro RT 5-6k VA

Advantages of E3 Pro RT models

Extented backup time

The E3 Pro RT range is equipped with powerful integrated battery chargers to ensure an extended backup time:

- From 1A to 3.5A for 1 to 3k RT models
- From 1A to 6A for 5 to 10k RT models

Up to 4 backup extensions can be added to the UPS.

User-friendly LCD display

- Accurate and user-friendly LCD screen displays status and settings in real time
- Rotating LCD display can be used both in tower and rack-mount position
- Intuitive front panel LCD display: gives direct access to UPS settings for easy modification



LCD Rack Display E3 Pro RT from 1 to 3kVA

—⊙ EPO/CPAU emergency stop control

This function ensures the safety of personnel and equipment in the event of an emergency by initiating a total and immediate shutdown of the UPS (E3 Pro 5-6-10k RT models).



E3 Pro 1000 RM: the 1U rack-mount solution

→ 1U rack-mount model

The E3 Pro 1000 RM model can be easily installed in a 19" rackmount server case thanks to its small vertical dimensions (1U).



Indicators

Audible alarms and LED displays indicate the UPS status.

Advantage of E3 Pro 1000 RM

Programmable outlets

Programmable outlets allow users to easily control different load groups separately, so that during a power outage, it is possible to increase the backup time on the most strategic and vital hardware by stopping non-critical hardware connected to programmable outlets. These outlets are easy to manage using the Infopower software.

OTHER ESSENTIAL ASSETS OF THE E3 PRO RANGE

Communication

Communication ports

The E3 Pro UPS systems are equipped with USB and/or RS 232 ports to allow communication between the UPS and your various protected IT devices. This is managed using Infopower software.

Infopower software

- Management software, included as standard
- Automatic shutdown of files during a power cut, which saves the data for all the PCs in a network
- The communication software offers a graphic interface to view the system status, various settings, events log, etc.

SNMP agent (optional)

A SNMP slot allows the connection of an SNMP agent and the use of its associated software for UPS remote management.

Energy Saving ECO Mode

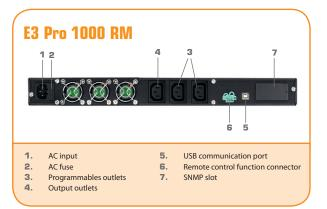


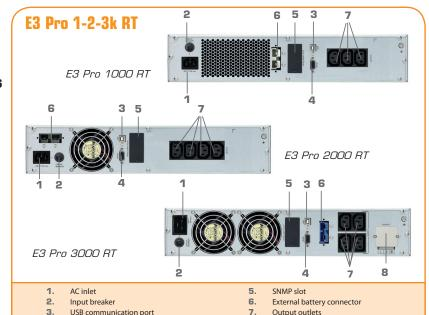
Efficiency of up to 95% for the 1 to 3 kVA model reduces energy consumption and costs.


This operating mode delivers a static bypass power supply and returns to Online Double Conversion when necessary.


CONNECTION

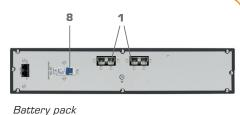
Connectors tailored for all networks applications











Output terminal

- External battery connector
- 2. Input breaker
- 3. USB communication port
- 4. RS 232 communication port

- 5. EPO connector
- 6. SNMP slot

RS 232 communication port

- 7. Input/output terminal
- 8. Battery breaker

OPTIONS

SNMP I Pro agent

Using the SNMP I pro agent with the E3 Performance UPS devices makes it easier to manage the UPS due to its various special features:

- Connection to the Ethernet network and identification by IP address (random or fixed)
- Setting and programming a system shutdown and restart on a weekly (or other) basis
- Local or remote UPS configuration

📀 Smart charger S

To further increase backup time extensions, an external battery charger can be added: 24Vdc for the E3 Pro 1k RT, 48Vdc for the E3 Pro 2k RT & 72Vdc for the E3 Pro 3k RT.



• EMD

This detection sensor allows the remote monitoring of the temperature and humidity levels of the E3 Pro environment.

The sensor works by connecting to the SNMP card, and may also be used to send dry contacts, making it compatible with security systems or alarms.



Rack kit

Enables secure installation in a patch bay (recommended from 2000 VA).



─⊙ Extented backup time

The E3 Pro range offers several battery extension solutions for unstable or highly disruptive environments. Different types of battery packs are available depending on the type of backup time required and the layout of the premises. The large range of battery packs are sure to meet most needs.

8.

─⊙ RS485 card

In order to make the E3 LCD Pro range compatible with every type of business, the RS 485 card can be added as an option, allowing the E3 Pro RM/RT UPS to communicate with installations using industrial protocols over large distances.

→ AS400 dry contact card

The AS400 communication card supplies dry contacts to get alarm reports from your UPS (e.g. centralized technical management). Depending on the application, dry contacts can be normally open or normally closed.

−⊙ External Maintenance Bypass Switch (BMe)

Provides continuous power to connected equipment during a UPS's maintenance or replacement via a rotary switch

- Provides a large number of outlets for extended use
- Rack or Tower model depending on the working environment (1 to 3 kVA)
- Simple installation
- Master/Slave mode (BMe1)





BMe 2 RM (E3 Pro RT from 5 to 10k VA)

TECHNICAL CHARACTERISTICS

GENERAL CHARACTERISTICS	E3 Pro 1000 RM	E3 Pro 1000 RT	E3 Pro 2000 RT	E3 Pro 3000 RT	E3 Pro 5000 RT	E3 Pro 6000 RT	E3 Pro 10k RT
Technology	On Line Double Conversion						
Power	1000VA/800W	1000VA/900W	2000VA/1800W	3000VA/2700W	5000VA/4500W	6000VA/5400W	10000VA/9000W
Power factor	0.8			0	.9		
IEC Output connectors	3 (10A)		4 (10A)	4 (10A) + Terminal		Terminal	

PROTECTION & FILTERING

Output form	Pure Sine Wave		
Protection	Discharge / overcharge / overload		
Input protection	Fuse	Breaker	

PHYSICAL CHARACTERISTICS

Dimensions - Lxlxh (mm)	477 x 438 x 44 (1U)	310 x 438 x 88 (2U)	410 x 438 x 88 (2U)	638 x 438 x 88 (2U)	UPS: 530 x 438 x 88 (2U) Battery pack: 638 x 438 x 88 (2U)	605 x 438 x 133 (3U) Battery pack: 605 x 438 x 133 (3U)
Net weight (Kg)	12,7	12.7	19	29.3	UPS: 15 Battery pack: 55	UPS: 18 Battery pack: 65

INPUT

Nominal voltage	110/120 VAC or 220/230/240 VAC*	110/115/120/127VAC or 208/220/230/240 VAC*	208/220/230/240VAC
Voltage range	55-150 VAC or 110-300 VAC at 50% load* 80-150 VAC or 160-300 VAC at 100% load*	at 50 % load*	110-300 VAC (based on load at 50%) 176-300 VAC (based on load at 100%)
Frequency range		40/70 Hz	46Hz ~ 54 Hz or 56Hz ~ 64 Hz

CUITDUT

UUIPUI						
Voltage - AC mode		110/120 VAC or 220/230/240 VAC*	110/115/120/127 VAC or 208/220/230/240 VAC*	208/220/230/240VAC		
Automatic voltage	regulation	± 1%				
Frequency range (S	Synchronized range)	57 ~ 63 Hz ou 47 ~ 53 Hz	47Hz ~ 53 Hz or 57Hz ~ 63 Hz	46Hz ~ 54 Hz or 56Hz ~ 64 Hz		
Frequency range (E	Batt mode)	60 Hz or 50 Hz ± 0.3 Hz	50 Hz ± 0,25 Hz or 60 Hz ± 0,3 Hz	50 Hz ± 0.1 Hz or 60 Hz ± 0.1 Hz		
Harmonic distorsio	n	≤ 3 % THD (Linear Load) - ≤ 5 % THD (Non-linear Load)	≤ 3 % THD (Linear Load) - ≤ 6 % THD (Non-linear Load)	≤ 3 % THD (Linear Load) -≤ 5 % THD (Non-linear Load)		
Transfer time Line mode to battery mode		0 ms	0 ms			
	UPS to Bypass	4 ms (Typical)	0 ms			
Current crest ration			3:1			
Waveform		Pure sinewave				
EFFICIENCY						

AC mode	86%	88%	89%	90%	92%	93%
Battery mode	83%	83%	87%	88%	90%	91%
Eco mode	92%	90% ~ 93%	92% ~ 94%	93% ~ 95%	-	

BATTERY

Battery charger	Operates when UPS connected to mains			
Cold start (no mains)	Yes			
Charging current	1A Adjustable from 1 to 3.5A Adjustable from 1 to 6A			
Recharging time	4 hours to 90% after complete discharge 9 hours to 90% after complete discharge			
Backup time	From 5 to 30 min. depending on the connected load			

INDICATORS & ALARMS

LED (E3 Pro RT)	AC mode, Battery mode, fault	•	
LCD screen display - Load level, Battery level, AC mode, Battery mode,		Load level, Battery level, AC mode, Battery mode, Bypass mode, and fault	
Audible alarms	Battery mode, low battery, overload and fault		

BYPASS	
Static bypass	Yes
Manual bypass	Optional External Maintenance Bypass switch

MANAGMENT / COMMUNICATION

Communication ports	USB	USB / RS232			
Software	InfoPower (supports Windows® 2000/2003/XP/Vista/2008, Windows® 7, 8, 10, Linux, Unix et MAC)				
SNMP (Option)	Management system through SNMP software (VMware®, Hyper V™ compatible) and web browser				
FAMILIDAMENT					

ENVIRONMENT

Ideal environment	0-40°C and 20-90 % relative humidity (non condensing) 0-40°C and 0-95 % relative humidity (non condensing)				
Noise level	Less than 50dBA @ 1 meter	Less than 55dBA @ 1 meter	Less than 58dBA @ 1 meter		
Operating Altitude	Up to 1000 m above sea level (> 1000 m 1% deterioration for every 100 m)				
NORMS					

Standard	CE RoHS				
EMC	EN 62040-2: 2006+AC: 2006, EN 61000-3-2: 2014 (EN 61000-4-2: 2009, EN 61000-4-3: 2006+A2: 2010, EN 61000-4-4: 2012,	EN62040-2: 2006+AC: 2006 (EN61000-2-2: 2002 EN61000-4-2: 2009, EN61000-4-3: 2006+A2: 201			
	EN 61000-4-5:2006, EN 61000-4-6: 2014, EN 61000-4-8: 2010, EN 61000-2-2: 2002, EN 61000-4-11:2004)	EN61000-4-4: 2012, EN61000-4-5: 2014, EN61000-4-6: 2014, EN61000-4-8: 2010)			
LVD	EN62040-1:2008+A1:2013				
SALES INFORMATIONS					

Warranty	2 years						
PN	67314	67308	67309	67310	67319	67320	67321

* LV (110V) and HV (230V) products are different models.

BACKUP MODULES	E3 F 1000		E3 Pro 2000 RT	E3 Pro 3000 RT	E3 Pro 5000 RT	E3 Pro 6000 RT	E3 Pro 10k RT
Dimensions - Lxlxh (mm)	515 x 43	38 x 88	515 x 438 x 88	635 x 438 x 88	688 x 4	38 x 88	605 x 438 x 133
Net weight - Kg (empty battery bank)	9		9	11	11	.2	15
Net weight - Kg (with battery bank)	20.6	31.1	31.1	43.3	5	5	65
PN	67402	67403	67406	67409	671	87	67189



Communication solutions and remote management

USB & RS232 communication ports

Software:

- · Simple user interface
- UPS startup and shutdown programming
- Data and events record enabling daily
- maintenance
- E-mail messaging to manage UPS status at all times via the local network
- Free download from the website

Package content

- 1 UPS
 - 1 input cable (1 to 3 kVA models)
- 1 IEC output cable (1 to 3 kVA models)
- 1 USB cable
- 1 floor standing system
- Ears included
- 1 user's manual
- 1 InfoPower software

Options

- SNMP Pro I card (ref: 61156)
 - SNMP vm Minislot slot card (ref. 61142)
- RS 485 card (ref: 61439)
- Rack kit (ref: 61429)
- Dry contact card (réf: 61454)
- External Maintenance Bypass switch (réf. 61442 / 61443 for 1-2-3k RT models and ref. 61444 for 5-6-10k RT models)
- EMD (réf. 61452)
- · External Charger:

Model	Ref
Smart Charger 24Vdc for E3 Pro 1k RT	61139
Smart Charger 48Vdc for E3 Pro 2k RT	61140
Smart Charger 72Vdc for E3 Pro 3k RT	61141

· Additional battery banks - see table below

Warranty

Two-year warranty against manufacturing defects under normal use conditions and in compliance with precautionary measures.

Warranty to be registered out on www.infosec-ups.com within 10 days of purchase.

Maintenance contract

A Maintenance contract is highly recommended: contact hotline@infosec.fr



Infosec Communication

15, rue du Moulin 44880 SAUTRON - FRANCE

Contact commercial Tél: 02 40 76 11 77

commercial@infosec.fr





